

# 30" GAS GRILL

### **S-SERIES**

#### Model No. C2SL30

#### Features:

- Two high performance Coyote Infinity Burners<sup>™</sup>
- One infrared rear burner
- One Coyote RapidSear™ infrared burner
- 700 sq. in. cooking area
- Up to 70,000 BTU
- Ceramic Heat Control Grids
- Complete 304 stainless steel construction
- Interior grill lighting
- LED illuminated knobs
- Rotisserie kit and smoker box included
- Integrated wind guard

#### **Dimensions:**

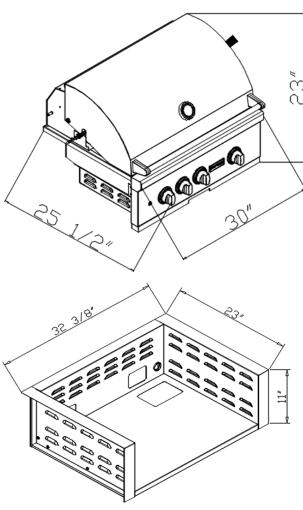
- Cutout: (H) 10 1/4" X (W) 27" X (D) 20 1/2"
- Overall: (H) 23" X (W) 30" X (D) 25 1/2"

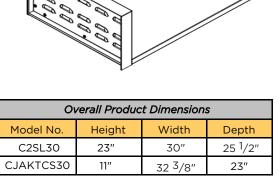
#### **Accessories:**

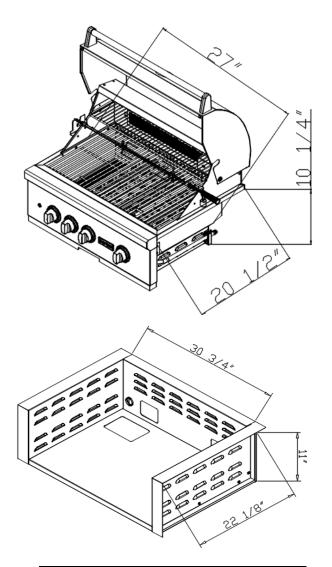
- Laser-Cut Signature Grates (CSIGRATE12)
- Charcoal trays (CCHTRAY12)
- 14" stainless steel griddle (C1GRDL)
- Stainless steel cart (C1S36CT)
- Custom fit, weatherresistantcover
- Insulated jacket
- · Gas conversion kit

## C2SL30 PRODUCT SPECS

### **DIMENSIONAL RENDERINGS**







Cutout Dimensions for Island							
Model No.	Height	Width	Depth				
C2SL30	10 <sup>1</sup> /4"	27"	20 1/2"				
CJAKTCS30	11"	30 3/4"	22 1/8"				

<sup>✓</sup> When using a Coyote insulated jacket, you will want to build your island to the jackets Cutout and Overall Dimensions listed above. Once the jacket is installed, the grill will rest on/inside the insulated jacket

Model No.	Gas Supply	BTU's	Regulator	WC Pressure	Max PSI	Electrical Requirements
C2SL30LP	Propane	70,000	20 lb Tank Regulator	11"	.5 PSI	Qty 1 - 120 VAC 60 Hz Grounded Plug
C2SL30NG	Natural Gas	70,000	1/2" Female Pipe	4"	.5 PSI	Qty 1 - 120 VAC 60 Hz Grounded Plug

Important Note to Installer: This file is not intended to replace your Owners' Manual which contains specific safety requirements and consumer guidelines. Please refer to your Owners' Manual prior to installing or operating your built-in grill.

